ELEVEN

C H A R T E R Y A C H T










ELEVEN I MASTER CABIN



MASTER CABIN ENSUITES








AFT & BOW DECK



















KEY FEATURES

- Excellent cruising performance
- Elegant lines and fresh interior
- Large sunbathing areas
- Geometrical windows and unparalleled views
- 4 Cabins, 9 Guests

TENDERS & WATER TOYS

- Williams Jet 3.85m
- → 2 x Seabob F5 (2016)
- ▶ 1 x Kayak
- 1 x Sipaboard









SPECIFICATIONS

Accommodates 9Guests in 4 Staterooms

Arrangements 1 Queen, 1 Double, 4 Single, 1 Pullman

Length 90' 7" (27.60m)

Beam 21' 4" (6.49m)

Draft 3' 7" (1.10m)

Year / Refit 2009 / 2013

Builder Italcraft

Engines MTU V16 2000 M93, 2 x 2400 Hp.

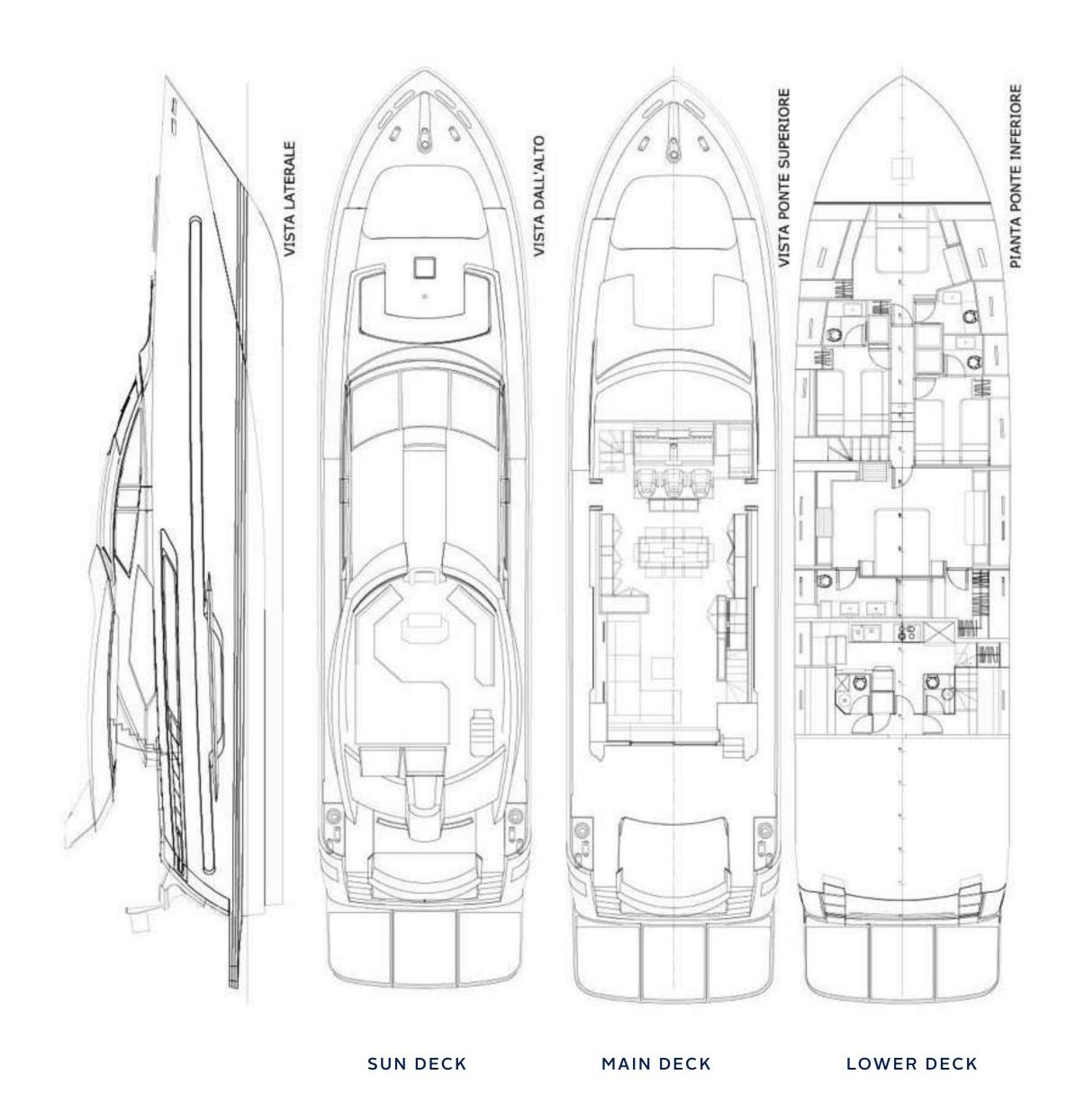
Cruising Speed 31 knots

Max Speed 38 knots

Fuel Consumption 800 Litres/Hr



GENERAL ARRANGEMENT



ELEVEN