

## **SOMETRE STEEL DISPLACEMENT**

What makes a Heesen so distinctive? Custom built in Holland, it is not just a matter of style but more importantly, the contemporary application of engineering: the architecture of performance. Our concept has evolved over 30 years and the experience we have accrued is unlike that of any other yacht builder in the world. Building in steel to enormously demanding tolerances, the Heesen hull-form is unique – quite simply no other ship shape so optimises the way a yacht moves through water. Meticulous attention to weight reduction results in increased levels of luxury. A Heesen is a Heesen because we are dedicated to one principle: the performance of luxury.

1.01

ky is one of the world's

most distinctive 50 metre yachts. With a specially formulated shark-grey hull colour, 86 per cent of her vertical superstructure from the main deck upwards is glazed. Continuous sheets of laminated, double-glazing are bonded to the yacht's aluminium framework – over doors, even over engine grills.

The result is a spectacularly reflective exterior with magnificent panoramic views from the interior.





The owner required a second tender without sacrificing deck space. A 6 metre Pascoe is housed in a foredeck locker covered by a 24 square metre sunbed. Stored in the large transom garage, the 6,9 metre Frauscher is launched and reclaimed using the Heesen rail track system that eliminates the need for a crane and increases the amount of internal space. The highly evolved hull-form has our finely angled bulbous bow that develops an anti-wave for a smoother path through the water. Less power is needed to achieve a given speed – less power required, less fuel used.

The sun deck was customised to the owner's requirements and incorporates a fully-enclosed gymnasium, octangonal Jacuzzi and vast amounts of sunbathing space.

the sta

KY

ith floor-to-ceiling windows, the air-conditioned gymnasium has spectacular 360° views over the entire yacht.

A huge double depth, integrated sofa measures almost the full beam of the sun deck – relax in oceans of comfort.

60



The upper deck has been specifically designed for use throughout the day and night. Very wide semi-circular glazed doors fully retract, connecting the upper deck saloon with this full-beam dining terrace. A built-in barbecue and considerable storage are concealed within beautifully finished teak cabinets. The cinema screen unfolds from the deck head and is connected to the yacht's Kaleidescape entertainment system.

UNIV





If the upper decks are for sunbathing and dining, the aft main deck is very much for lounging and relaxation on large sofas close to the sea. Heesen aluminium superstructure is so strong that supporting pillars are few and far between. The result is uninterrupted panoramic views. Electrical work is of the highest standards of both aesthetic and installation quality. Omega, the exterior designers, specified the integrated furniture to be sub-lit by LED strip lights and metre after metre was installed at every deck level and on various areas of the superstructure.

mall details often demonstrate the real extent of custom building capability. At Heesen, we manufacture all of our stainless steel in-house, including the subtly styled oval railings used throughout this yacht. Even staircases can pose a technical challenge. Sky's external steps are made from bracketless teak floating treads. he main saloon splits into three seamless spaces: bar, lounge and dining area. Features of note include a floating polished limestone floor and rough, chisel-cut panelling. Practicality and weight versus aesthetics and innovation – for Heesen, it was merely a problem to overcome.

**"你们在我们不是你的**你



"The special relationship between architect and builder was the backbone of the entire project." MOJO STUMER ACID-ETCHED GLASS BAR

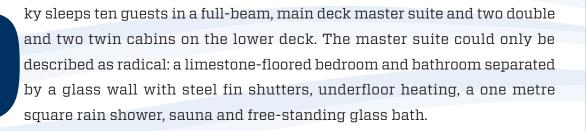
IN MAIN SALOON





The sky lounge is dominated by a semi-circle of floor-to-ceiling windows with retracting doors leading out to the full-beam al fresco dining area. White leather sofas, gloss macassar ebony, majilite and polished stainless steel create a highly reflective atmosphere.

An exceptional fusion of materials: in an apartment – tricky, on a yacht – it must be a Heesen.







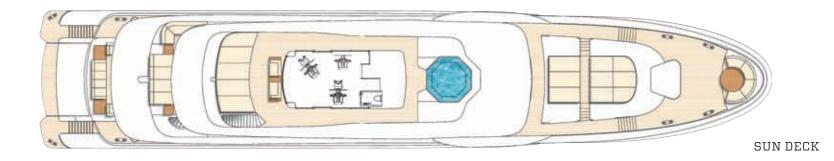
and two twin guest suites on the lower deck, efficient positioning of cabinetry and beds ensures maximum space, while the highly contemporary bathrooms are superbly crafted. Large portholes are fitted with unbreakable Lexon glass, removing the need for storm shutters.

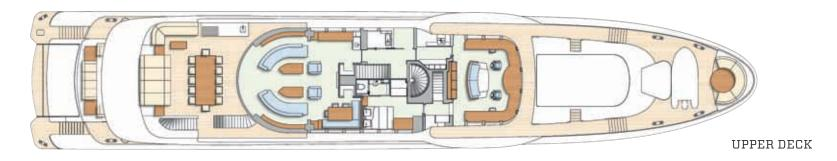
ant

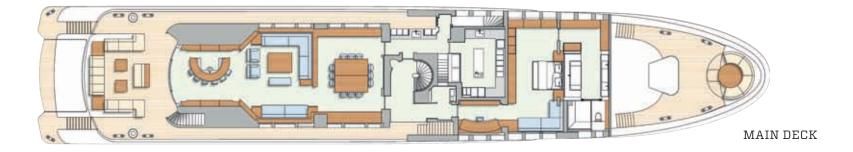
B

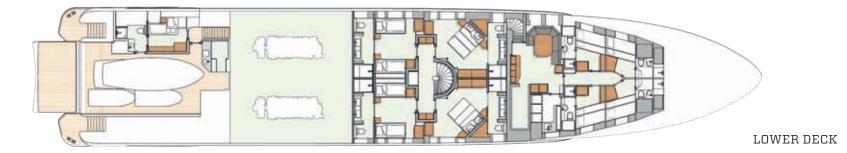
Sky has a very large state-of-the-art bridge. Luxury white leather sofas complement carbon fibre panelling with stainless steel detailing. All integrated bridge functions are controlled via a touch-sensitive optical glass console. To smooth the outer lines of the hull, all of the navigational lights retract when not in use. Twin wing stations give the captain extended views over the entire yacht.

.....









## SPECIFICATION

Hull type:	Twin Propeller, round bilge, displacement	TECHNICAL DETAILS	
Naval Architect:	Heesen Yachts / Van Oossanen & Associates	Maximum speed (50% load):	14,5 knots
Exterior Designer:	Omega Architects	Range at 13 knots:	3.200Nm
Interior Designer:	Mojo Stumer Architects	Fuel capacity:	80.000 litres / 21.130 US gallons
Classification:	Lloyds 🛧 100A1 SSC YACHT [🛧] LMC	Fresh water:	20.000 litres / 5.280 US gallons
	Large Commercial Yacht Code LY2 / MCA		
Hull:	Steel	PROPULSION DETAILS	
Superstructure:	Aluminium	Main engines:	2 x MTU 8V 4000 M70
		Maximum power:	2 x 1.160kW
ACCOMMODATION		Gearbox:	2 x ZF 4661
Guests:	10 / 12	Engine control:	MTU Blue Vision, three control stands
Cabins:	Full-beam master suite, two double cabins,	Water lubricated shafts:	Stainless steel Ø 127mm
	two twin cabins	Propellers:	Schaffran five blade fixed pitch
DIMENSIONS			Ø 1,600mm
Length over all:	50,50m / 165ft 8in	Generators:	2 x Kilo-Pak, each 150kW
Beam over all:	9,60m / 31ft 6in		1 x Kilo-Pak, emergency 50kW
Draft:	3,25m / 10ft 8in	Bowthruster:	HRP 110kW, electrically driven
Displacement (50% load):	525 tons	Steering system:	Sperry Marine Systems
		Stabilizers:	VT Naiad, type 820 with 2 fins of 4,17m²,
			zero speed

© Heesen Yachts 2011.

The information contained in this brochure (including without limitation any information concerning the dimensions, capabilities and performance characteristics of any yacht) is given in good faith but is not warranted to be accurate. All such information is subject to change at any time without notice. Heesen Yachts gives no warranty or representation, nor shall it be liable, in contract, tort or any other way, for any claims relating to or arising from any use made of any such information. All intellectual property rights of whatsoever nature and howsoever arising in the information contained in this brochure belong to Heesen Yachts without whose prior written consent no such information may be copied, adapted, distributed, published, displayed, communicated to the public or otherwise used in any way in whole or in part anywhere in the world.

## HEESEN. A COMPANY BUILT BY YACHTS

nyone looking to purchase a new yacht from Heesen should be confident that the quality of the Company is equal to that of the yachts.

The fact that this is the case is due in no small part to the principles of the founder. Frans Heesen founded the Company that bears his name in 1978. THE FUTURE FROM THE PAST

YACHTS FROM

METRES

AND BEYOND

44.000

SQUARE METRES

his yachts were to be built in aluminium. Where most yachts had

displacement hull-forms for slow, long distance cruising, his yachts were to use semi-displacement hulls and be performance-driven.

Heesen stands for individuality and quality in a world where these principles are increasingly compromised.

A Heesen will always be hand built by craftsmen in Holland. A Heesen will always be custom-built to combine the Owner's ideas with our expertise. A Heesen will always be the highest denominator of performance and luxury. A Heesen will always look like a Heesen because it performs like a Heesen.

Continuous investment has created one of the most modern construction facilities in the world. Great efficiency gives owners custom-built yachts using pre-engineered platforms, in a time scale and to a quality that is unsurpassed.

> OVER **LOU** YACHTS LAUNCHED SINCE 1978

HEESEN FOUNDED

FAST SHIPYARD SITE DISPLACEMENT HULL CONCEPT

APRROXIMATELY

**EMPLOYEES** 



n 30 years we have delivered over 150 yachts. Our current range of yachts includes aluminium and steel, displacement, semi-displacement and fast displacement hulls from 37-65 metres and beyond.

Heesen is recognised as the world leader in aluminium yachts and our 65 metre fast displacement project is 30 per cent more efficient than any other yacht of this size.

Heesen moved into steel production in 2000 as a result of a specific client request. Indeed 50 per cent of our sales are to existing clients, progressing through options of length, construction material and hull dynamics.

Our Oss shipbuilding complex has nine modern sheds, five dry docks, over 44.000 square metres of space and the most sophisticated construction programme imaginable: orchestrating the integration of more than four million parts per year.

In 1978 Frans had a visionary idea – today it is a company called Heesen.





sales@heesenyachts.nl www.heesenyachts.nl +31 (0) 412 665544 Rijnstraat 2, 5347 KL Oss The Netherlands